

TECHNICAL SHEET

28/04/2025



Stable steel construction. Ideal for sorting glass. Hardwood supporting surface with felt. Compartment dividers for 20 sheets of glass. Compartment dividers height is adjustable. Four castors, two of which have a fixing brake.

(someco)


TECHNICAL SHEET

28/04/2025




Casters

Four casters, two of which have a fixing brake, provide a high degree of mobility and easy, safe handling




Compartment divider with plastic protection

Compartment divider height is adjustable. All supporting surfaces have a non-slip PVC cladding which protects sheets of glass from damage during storage




Easy loading and unloading

Well-organised storage provides quick access



Back support with rubber strips

Rear supporting surfaces equipped with rubber strips protect sheets of glass from damage



Bottom supporting surface of wood with felt

Lower supporting surface covered with felt. Additional plastic strips on the floor



28/04/2025



GFW 1200 / TRANSPORT AND TROLLEYS

Length (mm) Height (mm) Compartments Clearance (mm)	
Compartments	1.400
	2.270
Clearance (mm)	20
	30
Weight (kg)	210
Load capacity (kg)	800
Swivel castors diameter (mm)	125
Swivel castors	4
Swivel castors with locking stop	2

Included • Available O